# VIPER Safety Relays Type: SCR-31-i (with added diagnostics)

#### **DESCRIPTION:**

The Viper Safety Relays range from IDEM are designed to meet the latest safety standards and offer enhanced LED diagnostics and simplified wiring. Applications include the monitoring of safety interlock switches (guard door monitoring), emergency stop devices and sensors.

The SCR-31-i internal logic uses force guided relays to achieve cross monitoring, this ensures that a single fault does not lead to the loss of the safety function and that all faults are detected at or before the next safety demand.

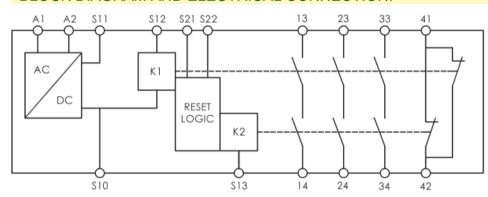
#### **FEATURES:**

- Outputs 3NC contacts and 1NO contact.
- Feedback circuit to monitor external contacts.
- Easy diagnosis of status via visual indication of LEDs.
- Up to PLe, SILCL 3, Category 4.
- Monitored manual or automatic start.
- Single and dual channel operation.
- Output expansion units available to increase number of outputs.



CE clus A

### **BLOCK DIAGRAM AND ELECTRICAL CONNECTION:**



#### **Electrical Connection**

A1 A2	Power 24Vac/dc
S11	Control Output
S10 S13 S12	Control Inputs
S21	Auto Reset Input
S22	Manual Reset Inpu

Safety Output Contact 1 13-14 23-24 Safety Output Contact 2 33-34 Safety Output Contact 3

#### SPECIFICATIONS:

STANDARDS						
EN ISO13849-1 EN62061	EN60204-1 EN ISO12100					
POWER SUPI	PLY CIRCUIT					
Operating Voltage	24V AC/DC					
Operating Voltage Tolerance	85-110%					
Rated Supply Frequency	50Hz-60Hz					
Power Consumption	2.5W (24V AC/DC)					
CONTROL	CIRCUITS					
Rated Output Voltage	24V DC (S11)					
Output Current	100mA (S11)					
Response Time	100ms					
Release Time	25ms					
Recovery Time	90ms					
OUTPUT CIRCUITS						
Rated Output Voltage	250V AC					
Maximum Current per Output	6A					
Maximum Total Current all Outputs	8A					
Safety Contact Breaking Capacity AC	250V, 1500VA, 6A, Ohmic 230V, 4A for AC-15					
DC	24V, 30W, 1.25A, Ohmic					
Minimum Contact Load	10V 10mA					
Minimum Contact Fuses	4A slow blow, 6A fast blow					
Contact Material	O 2					
Contact Service Life	10 x 10 <sup>6</sup>					
GENERAL DATE						
Rated Impulse Withstand Voltage	4kV					
Rated Insulation Voltage	250V					
Degree of Protection	IP20					
Temperature Range	-20C to +55C					
Degree of Contamination	2					
Overvoltage Category	111					
Weight	160gr (5.5 oz.)					
Mounting	Any position					

SAFETY CHARACTERISTICS					
EN62061	SIL3				
ISO13849-1	Ple Category 4				
PFH	4.1E-10 1/h	(0.4% of SIL3 (1 E-07 1/h))			
PFD Av. (T=20a)	3.6E-05	(3.6% of SIL3 (1 E-03)			
MTTFd	142a (High)				
DC Av.	99% (High)				

#### LED DIAGNOSTICS:

#### WHEN SAFETY RELAY IN OPERATION

Power Power applied to device Reset Reset Circuit is closed. CH1 External switch input 1 closed. External switch input 2 closed.

K1 Internal relay safety output

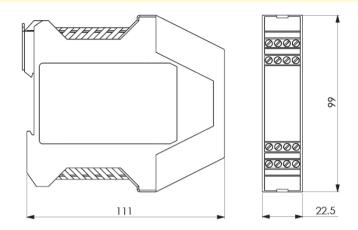
contacts closed.

K2 Internal relay safety output contacts closed.

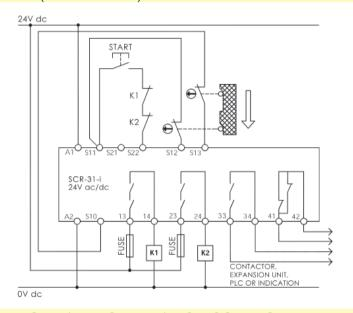
13	23	33	41		
A1	S11	S21	S22		
SCR-31-i					
OPOWER					
RESET					
○ CH1					
○ CH2					
O K1					
O K2					
V	I F	E	R		
\$12	\$13	\$10	Α2		
14	24	34	42		

# VIPER Safety Relays Type: SCR-31-i (with added diagnostics)

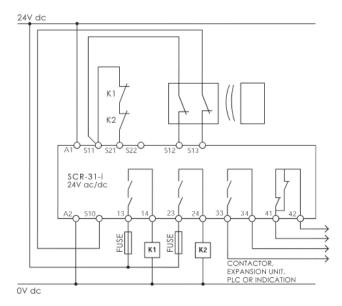
# **DIMENSIONS:**



# MANUAL RESTART MODE (Dual Channel) MECHANICAL SWITCHES:



# AUTOMATIC RESTART MODE (Dual Channel) NON CONTACT:



### **SELECTION CHART & ORDERING:**

SALES NUMBER	TYPE	TERMINAL TYPE	SUPPLY VOLTAGE	SWITCH INPUT CIRCUITS	OUTPUT CONTACTS
280002	SCR-31-i	Standard Screw Terminals	24Vac/dc	2NC	3NC 1NO
280002-P	SCR-31-i	Pluggable Screw Terminals	24Vac/dc	2NC	3NC 1NO