HYGIEMAG - Magnetic Non Contact Type: CMR

FEATURES:

Specifically designed for Food Processing applications -Stainless Steel 316 Mirror Polished finish (Ra4)

Suitable for CIP and SIP cleaning -

Food Splash Zones EHEDG guidelines

Slim 20mm wide housing - can be fitted into narrow channels easily Wide sensing at 12mm with high tolerance to misalignment

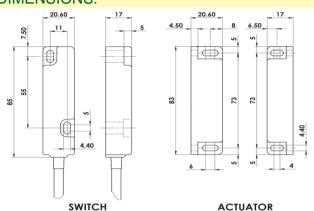
Can be high pressure hosed at high temperature

High switching capability - up to 2.0A

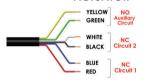
Up to: PLe ISO13849-1

Quick Connect versions available

DIMENSIONS:







Quick Connect QC M12 8 Way Male Plug Pin view from Switch	Standard Lead Colour	Circuit (Actuator Present)	
4	Yellow	NO	
6	Green	NO	
7	Black	NC2	
1	White	NC2	
2	Red	NC1	
3	Blue	NC1	

Standards:

ISO14119 EN60947-5-1 EN60204-1 ISO13849-1 EN62061 UL508

Safety Classification and Reliability Data: Mechanical Reliability B10d ISO13849-1

EN62061

Safety Data – Annual Usage PFHd Proof Test Interval (Life)

MŤTFď Safety Channel 1 NC Heavy Duty Safety Channel 2 NC

Safety Channel 3 NO Medium Duty Safety Channel 1 NC

Safety Channel 2 NC Safety Channel 3 NO Contact Release Time Initial Contact Resistance Minimum Switched Current Dielectric Withstand Insulation Resistance Recommended Setting Gap Switching Distance (Target to Target) Tolerance to Misalignment

Switching Frequency Approach Speed Body Material Operating Temperature Enclosure Protection Shock Resistance Vibration Resistance Cable Type Mounting Bolts

Mounting Position

 3.3×10^6 operations at 100mA load

Up to PLe depending upon system architecture Up to SIL3 depending upon system architecture 8 cycles per hour/24 hours per day/365 days 2.52 x 10⁻⁸

47 years 470 years

Voltage Free: 250Vac 2.0A Max. Rating Voltage Free: 250Vac 2.0A Max. Rating Voltage Free: 24Vdc 0.2A Max. Rating Internal 2.0A (F) External 1.6A (F) (User)

Voltage Free: 250Vac 1.0A Max. Rating Voltage Free: 250Vac 1.0A Max. Rating Voltage Free: 24Vdc 0.2A Max. Rating Internal 1.0A (F) External 0.8A (F) (User)

<2ms <500 milliohm 250Vac 100 Mohms

Sao 10mm Close 22mm Open Sar

5mm in any direction from 5mm setting gap 1.0Hz maximum 200mm/min to 1000mm/sec

Stainless Steel 316 mirror polished finish to Ra4 -25C +105C (CIP SIP cleaning) IP69K (NEMA PW12) IP67 (NEMA 6) IEC68-2-27 IEC68-2-6 11ms 10-55Hz 1mm

PVC 6 core 6mm OD Conductors 0.25mm² 2xM4 Tightening torque 1.0Nm

For all IDEM switches the normally closed (NC) circuits are closed

when the guard is closed and the actuator is present.







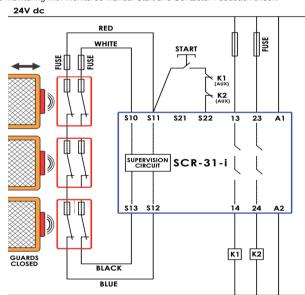
Stainless Steel 316 Housing mirror polished (Ra4) Magnetic Actuation - Power Series 230Vac/24Vdc 2.0A Switching Tolerance up to 12mm

Will operate with most Safety Relays



CONNECTION EXAMPLE: Magnetic Switches

Three switches connected in series to an SCR-21-i or SCR-31-i to give Dual Channel guard monitoring with Monitored Manual Start and Contactor Feedback check



0٧

SALES NUMBER	TYPE	CABLE LENGTH	CIRCUITS	NC DUTY
138017	Hygiemag CMR	2M	2NC	Medium 1A
138018	Hygiemag CMR	5M	2NC	Medium 1A
138019	Hygiemag CMR	10M	2NC	Medium 1A
138020	Hygiemag CMR	QC-M12	2NC	Medium 1A
138021	Hygiemag CMR	2M	2NC 1NO	Medium 1A
138022	Hygiemag CMR	5M	2NC 1NO	Medium 1A
138023	Hygiemag CMR	10M	2NC 1NO	Medium 1A
138024	Hygiemag CMR	QC-M12	2NC 1NO	Medium 1A
138025	Hygiemag CMR	2M	1NC	Heavy 2A
138026	Hygiemag CMR	5M	1NC	Heavy 2A
138027	Hygiemag CMR	10M	1NC	Heavy 2A
138028	Hygiemag CMR	QC-M12	1NC	Heavy 2A
138029	Hygiemag CMR	2M	1NC 1NO	Heavy 2A
138030	Hygiemag CMR	5M	1NC 1NO	Heavy 2A
138031	Hygiemag CMR	10M	1NC 1NO	Heavy 2A
138032	Hygiemag CMR	QC-M12	1NC 1NO	Heavy 2A

